

YOUR



JOB SEARCH GUIDE

A COMBINATION OF PASSION AND PERSEVERANCE FOR YOUR IMPORTANT GOAL





TABLE OF CONTENTS



- WELCOME MESSAGE
- OVERVIEW
- 3. PREPARING FOR YOUR JOB SEARCH
- 4. CRAFTING THE PERFECT CV
- 5. WRITING A COMPELLING COVER LETTER
- 6. WHERE TO LOOK FOR JOBS
- APPLYING FOR JOBS
- 8. PREPARING FOR INTERVIEWS
- NAVIGATING THE JOB MARKET
- 10. LEVERAGING TECHNOLOGY
- 11. STAYING MOTIVATED AND POSITIVE
- 12. RESOURCES AND SUPPORT
- CONCLUSION





Welcome to "Your Ultimate Guide to Job Hunting in South Africa"! We are thrilled to have you embark on this journey with us. Whether you're just starting your career, looking to make a change, or seeking new opportunities, this e-book is designed to provide you with the tools, tips, and insights you need to navigate the job market successfully.

In today's competitive landscape, finding the right job can be challenging, but with the right guidance and resources, you can turn those challenges into opportunities. This guide covers everything from crafting the perfect CV to acing your interviews, leveraging technology in your job search, and staying motivated throughout the process.

Our goal is to empower you with the knowledge and confidence to take control of your career path. Remember, every step you take brings you closer to your dream job. So, take a deep breath, dive in, and let's get started on this exciting journey together!

Tracey & Adele

Wishing you all the best in your job search,

LET'S DO IT!

OVERVIEW OF THE SOUTH AFRICAN JOB MARKET

The South African job market is dynamic and evolving, influenced by various economic, technological, and social factors. Here are some key trends shaping the landscape:

- Digital Transformation: The rise of digital technologies is transforming industries, creating new job opportunities in IT, digital marketing, and e-commerce. Companies are increasingly seeking candidates with digital skills to stay competitive.
- **Remote Work:** The COVID-19 pandemic has accelerated the adoption of remote work. Many companies continue to offer flexible work arrangements, making remote work a permanent fixture in the job market.





- **Gig Economy:** There is a growing trend towards freelance and contract work. Platforms like Upwork and Fiverr are popular among professionals looking for flexible work
- Focus on Skills Development: Employers are placing a higher emphasis on skills rather than just qualifications. Continuous learning and upskilling are becoming essential for career advancement.
- Sustainability and Green Jobs: With increasing awareness of environmental issues, there is a rise in demand for jobs in renewable energy, environmental management, and sustainability.



KEY INDUSTRIES

Several industries are driving job growth in South Africa. Here are some of the key sectors:

- Information Technology (IT): The IT sector is booming, with high demand for software developers, data analysts, cybersecurity experts, and IT support specialists.
- Healthcare: The healthcare industry continues to grow, with opportunities for doctors, nurses, pharmacists, and healthcare administrators.
- Finance and Banking: The finance sector remains robust, offering roles in banking, accounting, financial analysis, and investment management.
- Education: There is a steady demand for educators, particularly in early childhood development, primary and secondary education, and higher education.
- Manufacturing and Engineering:
 These sectors are vital to the economy, with opportunities for engineers, technicians, and skilled tradespeople.
- Tourism and Hospitality: Despite challenges from the pandemic, the tourism and hospitality industry is recovering, creating jobs in hotels, travel agencies, and event management.

UNDERSTANDING YOUR STRENGTHS AND WEAKNESSES

Before diving into the job market, it's crucial to have a clear understanding of your strengths, weaknesses, and career interests. This self-awareness will help you target the right opportunities and present yourself effectively to potential employers.

Here are some tips and tools to guide you through this process:

Reflect on Your Experiences

Take some time to think about your past experiences, both professional and personal.

Consider the following questions:

- What tasks or projects have you enjoyed the most?
- What achievements are you most proud of?
- What challenges have you faced, and how did you overcome them?
- What feedback have you received from colleagues, supervisors, or mentors?

Identify Your Skills

Make a list of your skills, categorizing them into hard skills (technical abilities) and soft skills (interpersonal abilities). Examples of hard skills include proficiency in specific software, data analysis, or foreign languages. Soft skills might include communication, teamwork, and problemsolving.





EVALUATE YOUR STRENGTHS AND WEAKNESSES

Be honest with yourself about your strengths and areas for improvement. Consider using a SWOT analysis (Strengths, Weaknesses, Opportunities, Threats) to organize your thoughts. This will help you identify areas where you excel and areas where you might need further development.

Example of a SWOT Analysis:

STRENGTHS

- Strong communication skills
- Proficient in Microsoft
 Word
- Team player
- Strong sales experience
- Target driven

WEAKNESSES

- Public speaking anxiety
- Limited experience in data analysis
- Limited knowledge of Excel Formulas
- Need to improve time management

Feedback from Others

Ask for feedback from colleagues, mentors, or supervisors. They can provide valuable insights into your strengths and areas for improvement that you might not have considered.

SETTING SMART CAREER GOALS



WANT TO LAND YOUR DREAM JOB? START BY SETTING SMART GOALS. THIS MEANS THEY SHOULD BE:



- Measurable: Trackable.
- Achievable: Realistic.
- Relevant: Aligned with your career.
- Time-bound: Have a deadline.



Example:

I want to secure a marketing manager position at a mid-sized tech company in Johannesburg within the next six months. I'll apply to at least five jobs a week and aim for three interviews by the end of the next two months.



Tips:

- Write it down.
- Break it down.



- Celebrate milestones.
- Seek support.



Remember: A well-planned job search with SMART goals can help you stay focused and achieve your career aspirations.

enjoy the process

CRAFTING THE PERFECT CV

Tailoring Your CV for Each Job Application

One size **doesn't** fit all when it comes to CVs. Customize your CV for each job application to highlight the skills and experiences most relevant to the position. Think of it as your job-hunting wardrobe – you wouldn't wear the same outfit to every occasion, right?

Highlighting Achievements and Skills

Don't just list your job duties; showcase your achievements. Use action verbs and quantify your results. For example, "Increased sales by 30%" sounds much more impressive than "Responsible for sales."

Common CV Mistakes to Avoid

- Typos and Grammatical Errors: Proofread your CV multiple times and ask a friend to review it.
- Using an Unprofessional Email Address: Keep it simple and professional, like yourname@example.com.
- Including Irrelevant Information: Focus on what's relevant to the job you're applying for.
- Very importantly, do not include your ID number and address on your CV. This information is not needed at this stage and remember - Identity theft is a real thing!

Al tools can enhance your job hunt by optimizing your CV, prepping for interviews, and identifying suitable job matches. For instance, tools such as Gemini and ChatGPT are excellent for evaluating how your CV aligns with job advertisements. Jobscan can assess your CV in relation to specific job descriptions, while platforms like HireVue provide Al-based interview practice.



USEFUL CV BUILDER APPS:

Here are some great apps you can use to create a beautiful and professional CV:

Canva: Canva offers a wide range of professionally designed CV templates that you can customize with ease. It's user-friendly and perfect for creating visually appealing CVs.

Adobe Express: Adobe Express allows you to design stunning CVs using free templates and fonts. It's great for adding a personal touch to your CV and making it stand out.

VisualCV: <u>This app</u> is known for its sleek and modern templates. It also offers features like analytics to see how often your CV is viewed.

Resume.com: A free resume builder that provides a variety of templates and customization options. It's straightforward and easy to use.

Resume Star 2: Pro CV Designer: Best for iOS users, this app offers a range of templates and customization options to create a polished CV.

CV Engineer: This app provides helpful advice and tips as you build your CV, making it a great choice for those new to the job market.

These apps offer various features and templates to help you create a professional and eye-catching CV.



WRITING A COMPELLING **COVER LETTER**

Structure and Content

Picture your cover letter as a three-act play: an eye-catching intro, a spotlight on your skills in the body, and a grand finale! Kick things off by introducing yourself and the role you're gunning for. In the main event, dazzle them with your relevant skills and experiences. Wrap it up by showing just how pumped you are about the position and your eagerness for a face-to-face!



Personalizing Your Cover Letter

Don't just toss in a "To Whom It May Concern"! Give a shout-out to the recruiter or hiring manager by name, and sprinkle in some magic by customizing your letter for that specific job and company. Show off how your skills are a match made in heaven with what they need!

Example of an Effective Cover Letter

Dear [Hiring Manager's Name],

I am writing to express my interest in the Project Manager position at [Company Name]. With over 10 years of experience in retail management, I am excited to transition into project management, where I can leverage my organizational skills, leadership abilities, and passion for driving successful projects.

In my previous role as a Store Manager at [Previous Company], I led a team of 20 employees, managed inventory, and implemented marketing strategies that increased sales by 15%. My ability to manage multiple tasks, solve problems efficiently, and lead a team has prepared me well for a career in project management.

I am particularly impressed by [Company Name]'s innovative approach to project management and your commitment to delivering high-quality results. I am eager to bring my skills and experience to your team and contribute to your continued success.

Thank you for considering my application. I look forward to the opportunity to discuss how my background and skills can benefit [Company Name].

Best regards, [Your Name]

WHERE TO LOOK FOR JOBS



ONLINE JOB PORTALS

Popular job portals in South Africa include Ditto Jobs, Careers24, PNet, and Indeed. Create profiles on these platforms, upload your CV, and set up job alerts to stay updated on new postings.



COMPANY WEBSITES

Many companies post job openings on their websites. Regularly check the career sections of companies you're interested in.



NETWORKING AND REFERRALS

Networking is a powerful tool. Attend industry events, join professional associations, and connect with people on LinkedIn. Don't hesitate to ask for referrals from your network.




RECRUITMENT AGENCIES

Recruitment agencies can assist you in connecting with job opportunities that align with your skills and experience. Make sure to register with trustworthy agencies and maintain regular communication with your recruiter. It's important to note that agencies are not allowed to charge job seekers for placement services. If an agency asks for payment, you should seek assistance elsewhere.



SOCIAL MEDIA

Use LinkedIn to connect with potential employers and join industry groups. Follow companies on X and Facebook to stay informed about job openings.



APPLYING FOR JOBS

Understanding Job Descriptions

Carefully read job descriptions to understand the requirements and responsibilities. Highlight keywords and phrases that match your skills and experiences.

Submitting Applications Online

Follow the application instructions carefully. Ensure your CV and cover letter are tailored to the job and formatted correctly. Double-check for any errors before submitting.

Following Up on Applications

After submitting your application, wait about a week before following up. Send a polite email to the hiring manager expressing your continued interest in the position.

Avoid!

Do not apply for positions that do not align with your skills, qualifications, and experience. Please refer to the first point on this page for guidance.

LEVERAGING LINKEDIN IN YOUR JOB SEARCH



Establishing a Professional Online Presence

Develop a robust LinkedIn profile featuring a professional photo, comprehensive work experience, and endorsements. Share content related to your industry and interact with your network to enhance visibility. **LinkedIn is a hunting ground for recruiters,** so don't miss out on the opportunity to showcase your skills and attract potential job offers.

Here are some helpful tips for crafting an impressive profile:

Choose a Professional Headshot

Your profile picture is the first impression you make. Ensure it's a high-quality, professional headshot where you appear approachable and confident. Steer clear of casual images or selfies.

Personalize Your Background Photo


Select a background photo that complements your profile and reflects your professional identity. It could relate to your industry, feature a company logo, or symbolize your professional interests.

Create an Engaging Headline

Your headline should convey more than just your job title. Use it to showcase your expertise and unique contributions. For instance, instead of "Marketing Manager," consider "Marketing Manager | Digital Marketing Expert | Content Strategist."

Craft a Strong Summary

Your summary is your elevator pitch. Use it to tell your professional story, highlight your achievements, and explain what makes you unique. Keep it concise and engaging. Include keywords relevant to your industry to improve searchability.



LEVERAGING LINKEDIN IN YOUR JOB SEARCH (CONTINUED)

Highlight Your Experience

List your work experience in reverse chronological order. For each role, include a brief description of your responsibilities and highlight key achievements. Use bullet points for clarity and focus on quantifiable results.

Showcase Your Skills

Add relevant skills to your profile and endorse others to receive endorsements in return. This helps validate your expertise. Aim to have a mix of hard and soft skills.

Get Recommendations

Request recommendations from colleagues, supervisors, or clients. These testimonials add credibility and provide social proof of your abilities.


Add Certifications and Education

Include any relevant certifications, courses, and educational qualifications. This demonstrates your commitment to continuous learning and professional development.

Customize Your LinkedIn URL

Create a custom LinkedIn URL to make your profile easier to share and more professional. For example, linkedin.com/in/yourname.

LEVERAGING LINKEDIN IN YOUR JOB SEARCH (CONTINUED)



Engage with Content

Share industry-related content, write articles, and engage with posts from your network. This helps you stay visible and positions you as a thought leader in your field.

Join and Participate in Groups

Join LinkedIn groups related to your industry or interests. Participate in discussions to expand your network and showcase your expertise.

Keep Your Profile Updated

Regularly update your profile with new skills, experiences, and achievements. An up-to-date profile shows that you are active and engaged in your professional development.

Use Keywords Strategically

Incorporate relevant keywords throughout your profile to improve your visibility in LinkedIn searches. Think about the terms recruiters and hiring managers might use to find candidates like you.

Highlight Your Achievements with Media

Attach media such as presentations, projects, or articles to your profile to showcase your work. This adds a visual element and provides tangible evidence of your accomplishments.

Be Authentic

While it's important to present yourself professionally, make sure your profile reflects your true self. Authenticity helps build trust and makes your profile more relatable.

By following these tips, you'll create a LinkedIn profile that not only stands out but also effectively communicates your professional brand and value.

UPSKILLING FOR A COMPETITIVE EDGE



UPSKILLING WHILE JOB HUNTING OFFERS SEVERAL KEY BENEFITS:



- Stay competitive: Keep up with industry trends and advancements.
- Enhance your resume: Showcase new skills and qualifications.
- Boost your confidence: Feel more prepared and capable.
- Fill knowledge gaps: Address any shortcomings in your skillset.
- Adapt to industry changes: Stay relevant in a dynamic job market.
- Increase earning potential: Qualify for higherpaying positions.



Upskilling opportunities:

- Online platforms: Coursera, edX, Google Digital Garage, LinkedIn Learning and Udemy
- **Volunteering** is a fantastic way to give back while actively searching for a job. It shows potential employers that you're dedicated to contributing to your community and are eager to take on new challenges.



By investing in upskilling and/or volunteering, you can significantly improve your chances of securing your desired job and achieving your career goals.

enjoy the process

STAYING MOTIVATED AND POSITIVE

Setting Realistic Expectations

Understand that finding a job can take time. Set achievable goals and celebrate small milestones. Stay patient and persistent.

Managing Stress and Anxiety

Practice stress-relief techniques like exercise, meditation, and deep breathing. Maintain a healthy work-life balance and seek support from friends and family.

Celebrating Small Wins

Acknowledge and celebrate your progress, whether it's submitting an application, getting an interview, or learning a new skill. These small victories keep you motivated.

CONCLUSION

As you embark on your job search journey, remember to embrace positivity and take charge of your future. Keep learning, building connections, and submitting those applications. Every step you take brings you closer to your dreams. We're cheering you on and wishing you all the best in your endeavours!

Warm regards,

Innovation Advance Recruitment & Training

Adele & Tracey



